## Student ZOOM Account

Onboarding Guide v1.0 | 31 Aug 2021



#### **Note to Students:**

Please proceed only if your parents/guardians have given their consent to your use of Zoom.



## Accessing Zoom with Browser Accessing Zoom through the 02 Desktop App Accessing Zoom through the Mobile/Tablet App (Annex) Troubleshooting Instructions

## **Table of Content**

This deck consist of:

04

**12** 

22

**32** 

# 01 Accessing Zoom with Browser

#### Step 1:

#### Click on any of the browsers.





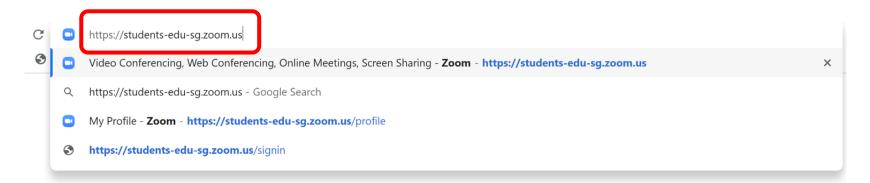


Safari

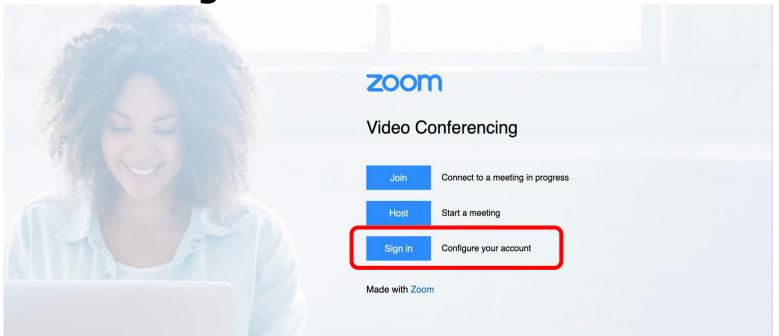


#### Step 2:

Type 'https://students-edu-sg.zoom.us' into the address bar.



# Step 3: Click on 'Sign In'.





#### Step 4a:

Type in your Student iCON email address and Click on 'Next'.

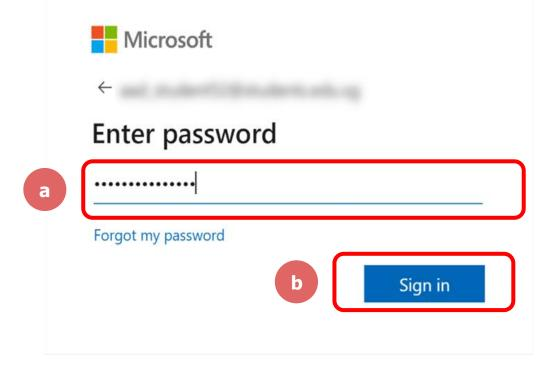
	Microsoft				
a	Sign in				
	Can't access your acco	ount?		$\overline{\gamma}$	
		Back	Next	b	



## 01

#### Step 4b:

Type in your password and Click on 'Sign in'.





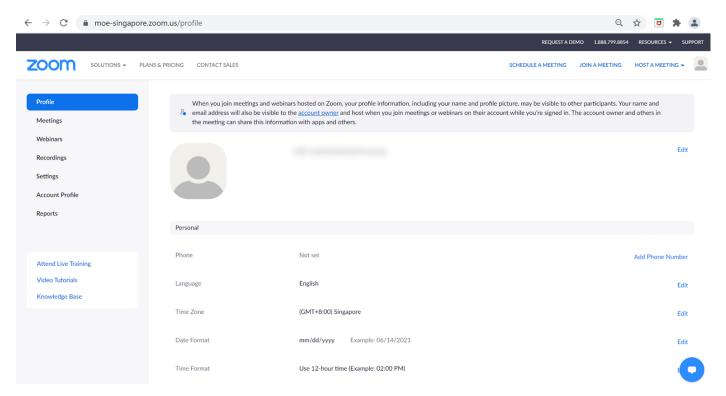
## 01

#### Step 4c:

Check the box 'Don't show this again' and Click on 'Yes'.



#### Once you have reached this screen, you are done!



## 02 Accessing Zoom through the Desktop App



#### Step 1:

Click on the **Zoom icon** at the **bottom** or **right hand corner** of your screen.





Step 2:

Click on 'Sign In'.



Join a Meeting

Sign In



## 02

#### Step 3:

#### Click on 'Sign In with SSO'.

Sign In	Sign Up Free			
Email			٩	Sign In with SSO
Password	Forgot?	or	G	Sign In with Google
✓ Keep me signed in	Sign In		f	Sign In with Facebook

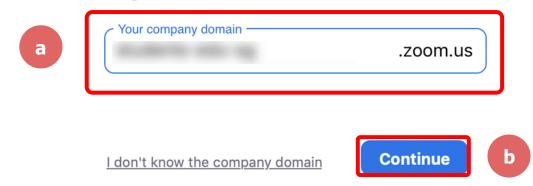




#### Step 4:

Type in 'students-edu-sg' and Click on 'Continue'.

#### Sign In with SSO





## 02

#### Step 5a:

Type in your Student iCON email address and Click on 'Next'.

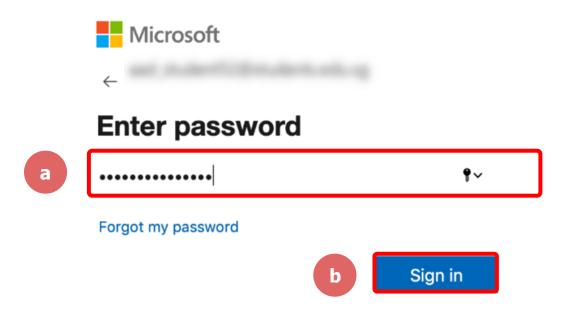
Microsoft				
Sign in				
Can't access your account?				
	Back	Next	b	



## 02

#### Step 5b:

Type in your password and Click on 'Sign in'.





#### Step 5c:

## 02

Check the box 'Don't show this again' and Click on 'Yes'.



#### Stay signed in?

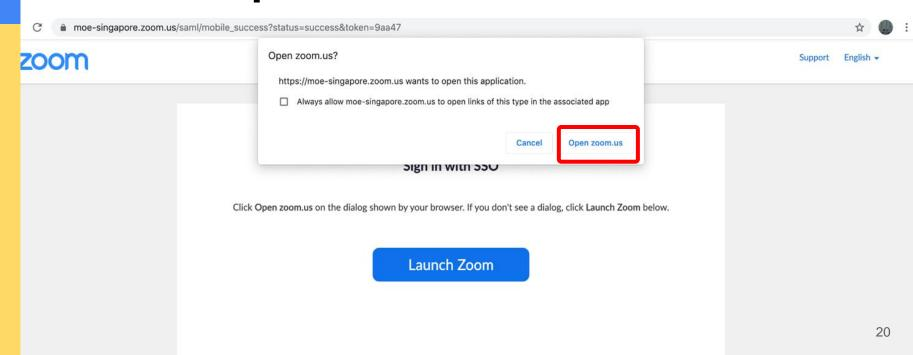
Do this to reduce the number of times you are asked to sign in.





#### Step 6:

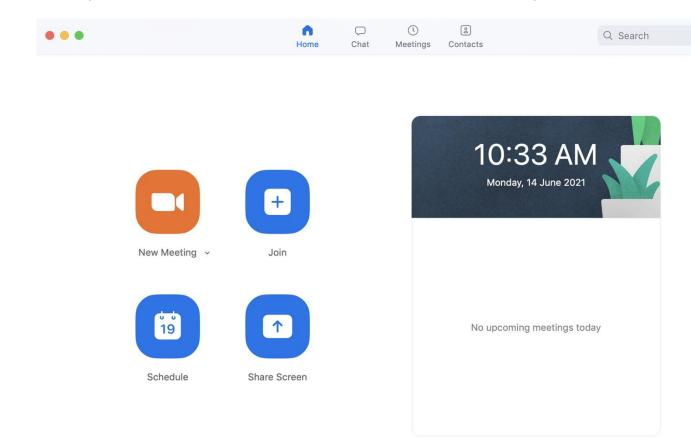
#### Click on 'Open zoom.us'.







#### Once you have reached this screen, you are done!



## <u>03</u>

Accessing Zoom through the Mobile/Tablet App





#### Step 1:

Tap on the Zoom icon on your screen.

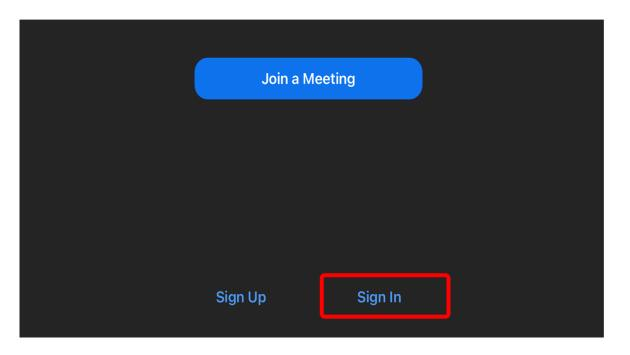




## <u>03</u>

#### Step 2:

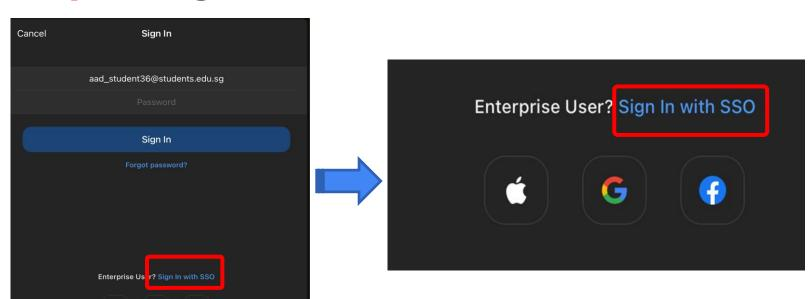
Tap on 'Sign in' at the bottom of your screen.





#### Step 3:

#### Tap on 'Sign in with SSO'.





## <u>03</u>

#### Step 4:

Type in 'students-edu-sg' and Tap 'Go' on your keyboard.





## 03

#### Step 5a:

Type in your Student iCON email address and Tap on 'Next'.

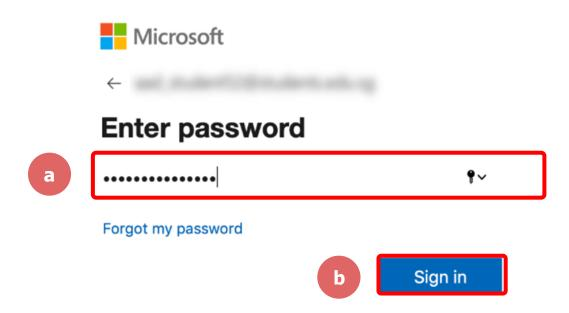
Microsoft				
Sign in				
-				
Can't access your account?				
	Back	Next	b	





#### Step 5b:

Type in your password and Tap on 'Sign in'.





#### Step 5c:

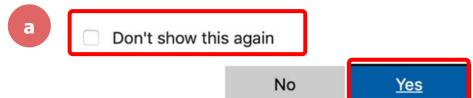


Check the box 'Don't show this again' and Tap on 'Yes'.



#### Stay signed in?

Do this to reduce the number of times you are asked to sign in.







#### Step 6:

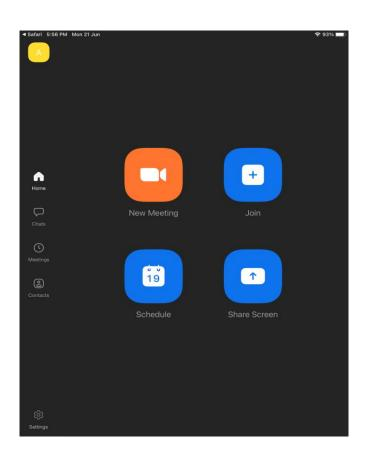
Tap 'Open'.

Open this page in "Zoom"?

Cancel Open







Once you have reached this screen, you are done!

## 04 (Annex) **Troubleshooting** Instructions

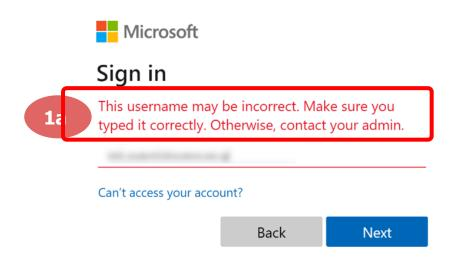


#### \*Applicable to Browser, Desktop App and Mobile/Tablet App)

### <u>04</u>

#### Error 1(a) (During Microsoft Sign In):

An error message will be shown when you sign in with the wrong email address.



#### **Solution:**

For **issue 1a**, please check that you have keyed in the correct email address without missing letters or numbers.

If the issue still occurs, please report it to your teacher or school's MIMS Student Administrator (SA) and they will log a case with SSOE Service Desk if necessary.



<u>04</u>

#### \*Applicable to Browser, Desktop App and Mobile/Tablet App)

#### Error 1(b) & 1(c) (During Microsoft Sign In):

An error message will be shown when you sign in with the wrong password or key in the wrong password too many times.



#### Solution:

For **issue 1b**, please check that you have entered the correct password without missing letters or numbers. If the issue still occurs, please approach your teacher or school's MIMS Student Administrator (SA) to reset your password.

For issue 1c and other password-related issues like forgot password or inactive account, please approach your teacher or school's MIMS Student Administrator (SA) to reset your password.



#### \*Applicable to Desktop App only

#### Error 2(a) (During Sign In):

An error message will be shown when you log into your account using the usual sign in method shown below.

Sign In	Sign Up Free		
Email	·		Sign In with SSO
••••	Forgot?	or	G Sign In with Google
Incorrect email or passwo	ord		
Keep me signed in	Sign In		f Sign In with Facebook

#### Solution:

You will encounter the following error **shown in Error 2(a)** when you are not logged in using SSO.

Ensure you sign in with SSO.





#### \*Applicable to Desktop App Only



#### Error 2(b) (Using Sign in with Google)

An error message will be shown when you sign in via Google (with a valid Student iCON email address and correct password).



port English -

#### Unable to sign up with your email address

Because your email address ends with @students.edu.sg, you must contact your organization's Zoom account admin to create a Zoom account or sign up with a different email address.

#### **Solution:**

If you sign in via Google through the desktop app, you will encounter this error shown in Error 2(b).

Please go back to the main page and sign in using SSO.





# Need further guidance on using Zoom?

#### Please access the links below:

**Getting Started:** 

https://support.zoom.us/hc/en-us/categories/200101697

Meetings and Webinars: <a href="https://support.zoom.us/hc/en-us/categories/201146643">https://support.zoom.us/hc/en-us/categories/201146643</a>



# **Need further assistance?**

Contact the School's General Office @ 6482 4650